
MONTHLY FINANCIALS

SEPTEMBER 2023

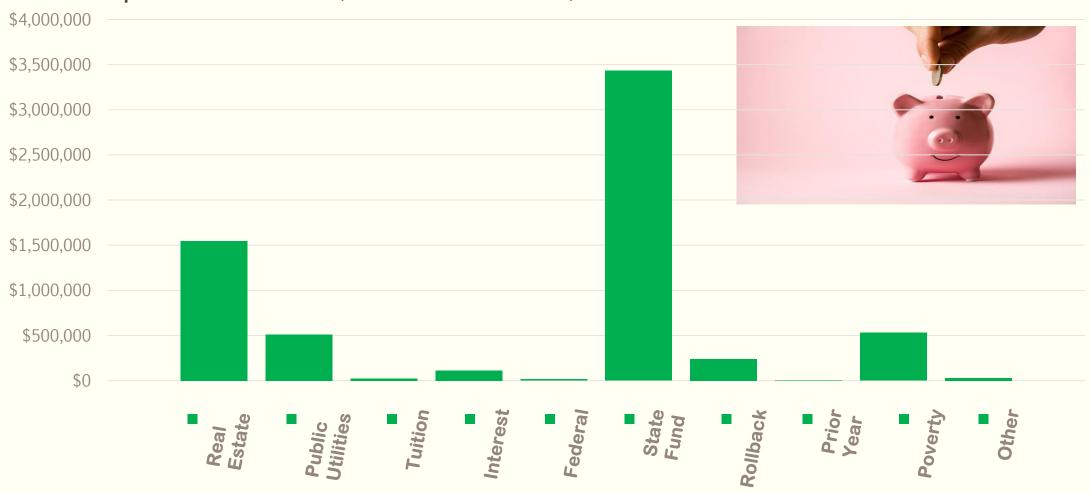
Kim Beckley, Treasurer



GENERAL FUND REVENUES

Fiscal Year 2024 (3 months) total revenues are slightly higher than budgeted: 28.3% (25%)

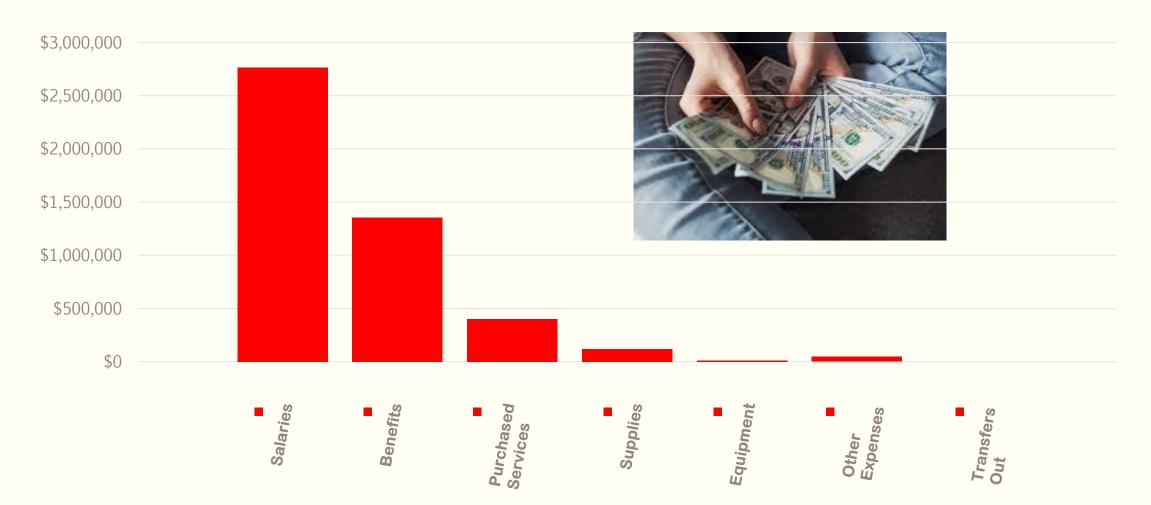
FY24 is up 3.16% over FY23; Interest FY24 \$110,634 (Star Ohio still over 5%)




GENERAL FUND EXPENDITURES

Fiscal Year 2024 (3 months) total expenditures are slightly lower than budgeted: 20.69% (25%)

87.7% of expenditures related to Salaries and Benefits



General Fund Fiscal Year 2024



Total Revenues \$6,435,991

Total Expenses \$4,698,606

September Surplus/Deficit \$107,803

FY24 Surplus/Deficit \$1,737,386

True Days Cash 145.71 days

ESSER Funds – September Activity

ESSER II Expenditures:

- •\$112,102.58 Capital Outlay
 - Roof at Intermediate School (partial)
- ■Balance in ESSER II \$0.00

ESSER Funds – September Activity

ESSER III Expenditures:

- \$11,925.00 Supplies
 - K-3 reading curriculum
- \$352,411.46 Capital Outlays
 - Construction management fees, building entrance renovation projects
- Outstanding purchase orders \$1,289,985.62
 - Design/engineering services for entrances, Intermediate School roof (balance), chillers, project management for entrances, construction contract for entrances including change orders, CIS roof top unit
- Balance in ESSER III \$422,063.17

STATE/FEDERAL PROGRAMS

Program	September Expenditures (waiting for reimbursement)		
Early Childhood Education FY24	\$ 16,308.59		
ESSER II	\$112,102.58		
ESSER III	\$364,336.46		
IDEA-B Special Education FY23	\$ 1,346.46		
IDEA-B Special Education FY24	\$ 42,058.57		
ARP IDEA-B Special Education FY23	\$ 375.89		
Title I FY24	\$ 56,832.98		

STATE/FEDERAL PROGRAMS

Program	September Expenditures (waiting for reimbursement)		
Stronger Connections FY24	\$ 13,157.01		
Title II FY23	\$ 650.00		
Title II FY24	\$ 2,050.00		
Title V FY24	\$ 552.40		
Total reimbursement for September	\$609,770.94		
Total reimbursement still waiting to file for August	\$151,840.97		
Total reimbursement still waiting to file for July	\$ 28,058.40		

Fund Balances as of 9/30/2023

General Fund (Fund 001)		\$ 9,066,900.65	
Special Revenue Fund (all other funds)		(260,629.74)	
Debt Service Fund (Fund 002)		27,477.24	
Permanent Improvement (Fund 003)		765,549.08	
Capital Projects Fund (004 - Bond)		9,675.40	
Enterprise Fund (Fund 006 & 009)	\$	(89,813.23)	
Trust & Agency Fund (Fund 007 & 200)		76,071.29	
Fund Balances		\$ 9,595,230.69	